



In today's society, luxury
is often a question of time.

Having a home where order and
method prevail is worth a lot.

Yet order and method

don't come of their own accord.

elfa® storage units enable you to

create exactly the basic

requirements you need for an


orderly home and for saving time.

elfa® décor offers you exclusive
fittings in a stylish mix of metal
and wood. Browse through this
brochure and let elfa® décor
inspire you to create unique and
versatile storage solutions
that will embellish your home
with their smart and functional
design. Frame elfa® décor
with an attractive sliding door
and your home will look
just perfect.







1-2 FUNCTION



3-4 DESIGN



5-6 SIMPLICITY



7-8 FLEXIBILITY






### **FUNCTION**

#### **DRESSER SHELF**

Fixed or gliding – the choice is yours. We have both designs.

You may rest assured that when you store your smartest sweaters and accessories on this smooth shelf in your wardrobe, they will retain their good looks.



#### DRAWERS

Drawers that come in three different depths keep clothes and small items neatly in place.

An attractive and practical canvas insert provides additional protection for clothes and prevents small items from falling through the drawer.



#### **SHOE RACKS**

Our shoe racks provide the ideal answer to shoe storage problems. You have the choice of simple or double racks.

The double shoe racks have stylish, wooden parts and match the other fittings.



#### ETC.

For practical purposes, elfa® décor has plenty to offer: closet rods, shelving baskets, tie/belt racks, trouser hangers, clothes hangers...







# **DESIGN**

#### **WALNUT**

The true walnut is a tree of culture and ancient traditions.

Just like the tree, elfa®'s walnut-stained birch features are classic, beautiful and robust.









#### **BIRCH**

The birch was one of the first plants to arrive in the Nordic countries after the Ice Age. People have been using birch for its medicinal properties for thousands of years.

Just like the tree, elfa® décor in birch brings a sense of wellbeing to your home.



# **SIMPLICITY**



### SIMPLE DESIGN FOR SIMPLE ASSEMBLY

Simple = natural, straightforward, comprehensible, obvious, elementary.

Just like an elfa® décor installation.



1. Screw the track to the wall at the required height.

Fix the fascia strips onto the shelves with screws.



2. Now there is no more need for drilling or screws. Just hook the hanging standards and the brackets in.



3. Snap the shelves into place.

Hook the shoe racks, tie racks and all the other storage units into the brackets.




4. Fill your new storage space with clothes, shoes and accessories.



5. Finished.













## **FLEXIBILITY**

#### **FLEXIBLE USE**

elfa® décor can naturally be used to great advantage in your wardrobe.

But why not make the rest of your home's storage space attractive and practical too? What about your kitchen? Or the hall?







#### **FLEXIBLE SET-UP**

Trousers need to be hung up, other clothes are best folded. Even ties need a place of their own.

Choose articles from elfa® décor to suit your storage needs.







#### **FLEXIBLE COMBINATION**

elfa<sup>®</sup> décor can be further enhanced with elfa<sup>®</sup> sliding doors – in wood, mirror or glass.

Combined to suit your personal taste.







